Kinki Regional Development Bureau Summary

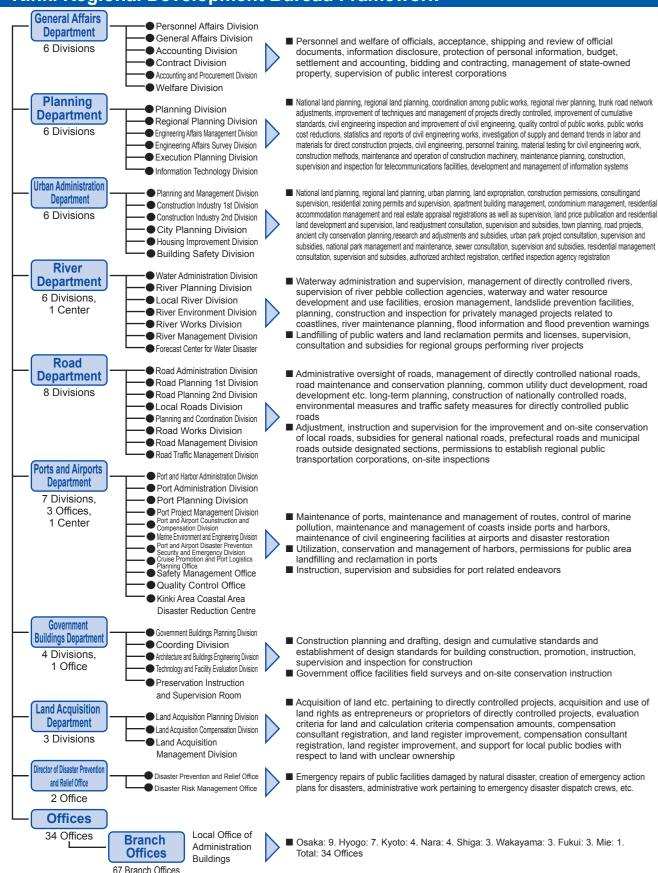
Office Jurisdiction

Bureaus are located in both Kobe and Osaka cities. Framework includes Administrative, Construction Planning, Rivers, Roads, Ports and Harbors, Maintenance and Land for a total of 8 departments, 46 divisions, 4 offices, and 2 centers, as well as 2 offices primarily responsible for disaster preparedness.

To fulfil the duties of the bureau, there are 34 offices with 67 branches.

As of April 1st, 2021, there are 2,223 employees of the Kinki Regional Development Bureau that carry out the

Kinki Regional Development Bureau Framework



Kinki Regional Development Bureau History

he Home Ministry Osaka Branch of Civil Engineering was established.
ome Ministry Osaka Branch of Civil Engineering had its name changed to Home Ministry Civil Engineering Osaka Bureau.
he Home Ministry Civil Engineering Osaka Bureau was restructured and renamed to Home Ministry Yodo River Branch of Civil Engineering (Yodo River Management and Construction). owing the orders of the Supervising Officer of Civil Engineering, the bureau was reorganized into the 4th Ward Supervision Office and gained direct control over the Chubu nd Kinki areas and began performing and supervising civil engineering works.

ame changed to Fifth Ward Civil Supervision Office. Jurisdiction changed to Kinki, Tokushima and Kochi areas

me changed to Civil Engineering Office, Osaka Branch of the Ministry of Home Affairs. Supervision authority was transferred to the Ministry and the civil engineering office absorbed responsibility for civil engineering for directly controlled land. vil Engineering Office, Kobe Branch of the Ministry of Home Affairs was established. The jurisdiction of the office in Osaka changed.

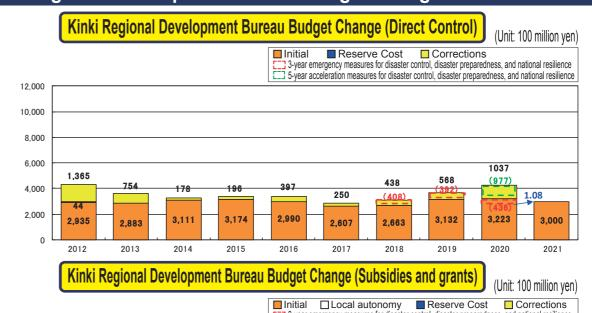
The Harbor Division changed to the Transport Ministry of Communication, 3rd Port Construction Department. The Osaka Civil Engineering office changed into the Kinki Civil Engineering Office of the Ministry of Home Affairs and under order of Transport Ministry of Communication, 3rd Port Construction Department was merged with the Kobe office and the jurisdiction changed to include everything east of Hyogo due to the establishment of the Chubu Shikoku office.

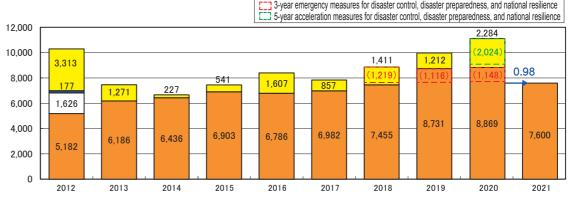
ecause of government revisions, the Transport Ministry of Communication, 3rd Port Construction Department became the Ministry of Transportation 3rd Port Construction Department. lome Affairs changes into the Prime Minister Office Kinki District Construction Bureau and became an the local office for the Prime Minister's Office. cording to the founding of the Ministry of Construction, the Prime Minister Office Kinki District Construction Bureau had its name changed to Ministry of Construction Kinki District Construction Bureau nistry of Transportation 3rd Port Construction Department had its name changed to Ministry of Transportation 3rd Port Construction Bureau.

nistry of Construction Kinki District Construction Bureau moved from 2-6 Tosabori-dori. Nishi-ku. Osaka to its current location at the Osaka Joint Government Building at 1-5-44 Otemae. Chuo-ku. Osaka nue to a revision in the Ministry of Transportation Installation Law, the Ministry of Transportation 3rd Port Construction Bureau absorbed the duties of airport engineering works the Airport Engineering Division was established.

January 2001 Due to the reorganization of ministries and agencies, the Ministry of Construction Kinki District Construction Bureau and the Ministry of Transportation 3rd Port Construction Bureau were merged. Furthermore, the Ministry of Land. Infrastructure and Transport Kinki Regional Development Bureau was established

Kinki Regional Development Bureau Budget Change





Overview of Budget Corrections from 2012 Onward (Excluding Direct Control and Treasury Debt Burden Act)

(Unit:1 million ven)

	FY 2012		FY 2013		FY 2014		FY 2015		FY 2016	
	Initial	Corrections								
Flood Control	68,919	41,279	72,241	16,035	76,522	3,922	77,859	12,920	72,022	10,713
Coasts	2,478	512	2,089	0	2,302	0	1,525	_	2,215	345
Road Maintenance	184,282	82,952	173,705	47,469	189,623	12,583	196,462	6,524	178,086	25,755
Harbors	23,193	10,282	28,217	11,518	33,607	1,000	34,544	200	33,775	2,422
National Parks etc.	3,335	56	3,883	150	4,210	0	4,954	0	6,154	480
(General Public Total)	282,206	135,081	280,134	75,172	306,264	17,504	315,344	19,644	292,253	39,715
Office Building Maintenance	11,272	1,437	8,142	260	4,847	313	2,068	0	6,721	0
Airports	0	0	0	0	0	0	0	0	0	0
(Total)	293,478	136,518	288,276	75,432	311,111	17,817	317,412	19,644	298,974	39,715

	FY 2017		FY 2018		FY 2019		FY 2020		FY 2021	
	Initial	Corrections								
Flood Control	66,227	11,181	67,571	28,086	91,919	27,647	94,970	47,851	83,292	_
Coasts	2,637	408	2,677	1,283	3,710	277	3,587	611	3,101	_
Road Maintenance	148,238	12,658	157,124	11,064	181,439	28,656	190,062	45,558	179,720	_
Harbors	31,449	450	31,586	2,630	30,231	0	27,374	8,982	27,808	_
National Parks etc.	6,504	300	4,977	0	4,475	90	4,586	453	4,860	_
(General Public Total)	255,055	24,997	263,935	43,063	311,774	56,670	311,774	103,505	298,781	_
Office Building Maintenance	5,582	0	2,079	734	1,108	81	1,422	159	1,199	_
Airports	44	0	280	0	312	0	318	0	263	_
(Total)	260,681	24,997	266,294	43,797	313,193	56,751	322,319	103,664	300,243	_